Original Article

A Systematic Review and Meta-Analysis of Randomized Controlled Trials Comparing the Safety of Dapagliflozin in Type 1 Diabetes Patients

Sumanta Saha^{1*} Sujata Saha²

1. Department of Health Research, National Institute for Research in Tuberculosis, Chennai, Tamil Nadu, India

2. Department of Mathematics, Mankar College, Mankar, West Bengal, India

*Correspondence to: Sumanta Saha sumanta.saha@uq.net.au

(Received: 29 Dec. 2019; Revised: 26 Mar. 2020; Accepted: 30 Apr. 2020)

Abstract

Background and Purpose: The dapagliflozin's safety profile in insulin-treated adult type-1 diabetes mellites (T1DM) patients remains poorly explored. Therefore, this systematic review and meta-analysis compared the risk of all-cause side effects, study discontinuation of participants due to side effects, urinary tract infection (UTI), diabetic ketoacidosis, and hypoglycemia between dapagliflozin 10 mg and dapagliflozin 5 mg, dapagliflozin 10 mg and placebo, and dapagliflozin 5 mg and placebo.

Materials and Methods: Parallel-arm randomized controlled trials juxtaposing the above outcomes between the afore-mentioned interventions were eligible for inclusion in this study and were searched in PubMed, Embase, and Scopus. Utilizing the Cochrane tool, the risk of bias was assessed in the recruited trials. Finally, by random-effect meta-analysis, each outcome was compared among the above interventions, and the risk ratio was estimated.

Results: Four trials of varying length (1-52 weeks) sourcing data from almost 1760 participants from about 32 nations were reviewed. Overall, the trials had a low or unclear risk of bias, and only one was at a high risk of bias. Compared to the placebo, the risk of side effects was higher in those treated with dapagliflozin 5 mg (RR=1.10; 95% CI=1.02-1.18; p=0.014; I²=0%). UTI risk was less with the 10mg dapagliflozin than its lower dose (RR=0.50; 95% CI=0.32-0.79; p-value=0.003; I²=0%). All the remaining comparisons were statistically not significantly different between the juxtaposed intervention pairs.

Conclusion: In contrast to placebo, dapagliflozin 5mg increased the risk of overall adversities in insulin-treated type-1 diabetes, and dapagliflozin 10 mg had a reduced risk of UTI than its 5mg preparation.

Key words: Dapagliflozin; Diabetes Mellitus, Type 1; Side Effect, Drug; Drug Toxicity; Sodium-Glucose Transporter 2 Inhibitors

Citation: Saha S^{*}, Saha S. A Systematic Review and Meta-Analysis of Randomized Controlled Trials Comparing the Safety of Dapagliflozin in Type 1 Diabetes Patients. Iran J Health Sci. 2020; 8 (2): 45-58.

Copyright © 2020, Published by Mazandaran University of Medical Sciences on behalf of Iranian Journal of Health Sciences and Health Sciences Research Center. This is an open-access article distributed under the terms of the Creative Commons Attribution-Non Commercial 4.0 International License https://creativecommons.org/licenses/by-nc/4.0/which permits copy and redistribute the material just in noncommercial usages, provided the original work is properly cited.

1. Introduction

Type 1 diabetes mellitus (T1DM) is an autoimmune disease that destroys insulinproducing pancreatic beta cells leading to hyperglycemia necessitating lifelong insulin treatment (1,2). But, due to multiple daily injection requirements, side effects on prolonged use, and frequent need to monitor the blood glucose levels, insulin therapy does not suit every T1DM patient (3). Besides, all T1DM patients do not achieve the desired glycemic control with insulin therapy alone (4). Henceforth, to decrease these insulin associated intricacies in T1DM management, it's essential to research for adjunct therapeutics that can decrease their sole dependence by reducing the required dosage and frequency of administration to achieve the optimum glycemic control. In this regard, sodiumco-transporter-2 glucose (SGLT2) inhibitors have drawn significant attention to the medical community after its successful use in type 2 diabetes patients and have been tested in several clinical trials on T1DM patients contemporarily (5-7).

SGLT2 inhibitors, such as dapagliflozin, and canagliflozin, empagliflozin, are phlorizin based compounds (2,3) that eliminate blood glucose through the kidneys by inhibiting the SGLT2 transport protein, responsible for 90% of renal glucose reabsorption (8,9). Compared to other phlorizin compounds, dapagliflozin is highly selective to SGLT2 protein and more stable due to its prolonged half-life in the body (3,5,10,11). Furthermore, early data from phase three clinical trials suggest that dapagliflozin treatment decreases the mean glucose and glycemic variability in poorly controlled T1DM patients (12). These features make dapagliflozin a fundamental SGLT2 inhibitor to investigate for its use as

an insulin-adjunct therapy in T1DM patients. However, because of safety concerns, the drug is not recommended in the treatment of T1DM patients by the US Food and Drug Administration (13). Hence, it is essential to research how different dosages of dapagliflozin determine the risk of side effects in these patients. Unlike for empagliflozin (14,15), systematic review and meta-analysis efforts to distinguish treatment effects of different dosages of dapagliflozin are relatively sparse in the existing literature.

Therefore, this study compared the risk of all-cause side effects (i.e. the aggregated adverse effects due to any cause) between dapagliflozin 10 mg and dapagliflozin 5 mg, dapagliflozin 10 mg and placebo, as well as dapagliflozin 5 mg and placebo. As an auxiliary aim, it attempted to distinguish the risk of study discontinuation of participants due to side effects, urinary tract infection (UTI), diabetic ketoacidosis, and hypoglycemia between each of these intervention pairs. We studied these particular dosages because contemporary clinical trials on T1DM patients have primarily tested dapagliflozin in these dosages (16,17).

2. Methods

2.1. Inclusion Criteria

Study Design: Randomized parallel-arm (of any number) trials of any duration.

Participant Characteristics: Adult (18 years or older) T1DM patients on insulin treatment.

Interventions Tested: The trials should have tested any two or all of the following interventions- dapagliflozin 10 mg, dapagliflozin 5 mg, and placebo. These interventions should have been prescribed daily during the intervention period.

Outcome: In each of these treatment arms, the number of participants who took at least one dose of the test drug and experienced one or more adverse event of any type was the outcome of interest. The reported side effects, along with their definitions and the insulin dosing, were accepted as per the trialists. When several clinical trials testing the effect of dapagliflozin on T1DM patients were conducted on the same study population or had an identical identification number, we recruited that reporting the highest number of side effects. When the latter was identical between the trials, we incorporated that with a longer follow-up. The secondary outcomes listed above did not comprise the inclusion criteria.

2.2. Exclusion Criteria

Trials with study designs other than those mentioned above, like single-arm trials, cross over trials, or observational studies. When trial participants were diagnosed with diabetes other than type 1 like gestational diabetes, type-2 diabetes, or maturity-onset diabetes of young. If participants received any blood glucoselowering agent other than insulin and dapagliflozin.

For this systematic review, a pre-published protocol is unavailable.

2.3. Search Strategy

Eligible trials were searched in electronic databases (PubMed, Embase, and Scopus) irrespective of the date or language. The last date of the search was 12-Aug-2019. The titles and abstracts were searched using the succeeding terms: 'type-1' OR 'type 1' OR 'type1' AND 'diabetes' AND 'dapagliflozin' AND 'trial.' Following descriptors were MeSH also used'Diabetes mellitus, type 1' and 'Sodiumglucose transporter 2 inhibitors.' When available, filters were used to narrow down the search to clinical trials. Additionally, the bibliography of the reviewed papers was scrutinized for eligible trials. This review's trial recruitment process adhered to the PRISMA 2009 flow diagram (18). When the title and abstract of a publication appeared to meet the afore-mentioned eligibility criteria or if a decision about inclusion or exclusion of a study was not possible by reading the excerpts alone, a full-text reading ensued.

2.4. Study Selection and Risk of Bias Assessment

The following details were collected from trial: trial design, participant each characteristics, compared interventions, and outcome. The trialists were not contacted for data. Utilizing the Cochrane Collaboration's tool for assessing the risk of bias in randomized clinical trials, the risk of selection bias, performance bias, detection bias, attrition bias, reporting bias, and miscellaneous bias was assessed (19). The authors independently performed the data extraction, and risk of bias assessment and subsequently collated their findings. Any disagreement among the authors was resolved by discussion, and a third-party opinion was not required.

2.5. Statistical Analysis

Using a random-effect model meta-analysis (DerSimonian and Laird method), each outcome was compared between the following interventions – dapagliflozin 10 mg versus dapagliflozin 5mg, dapagliflozin 10 mg versus placebo, and dapagliflozin 5 mg versus placebo, and the summary effects were determined in risk ratios (RR). While comparing the outcome between two intervention arms, a trial was excluded from meta-analysis if the event did not occur in both. When an event was absent in either of the compared intervention arms, 0.5 was added to each cell of the 2x2 table for meta-analysis. The statistical significance of RR was determined at *p*<0.05 (and 95% confidence interval (CI)). To estimate the heterogeneity, the *p*-value the Chi^2 statistics (statistically of significant at p < 0.1) and the I^2 statistics (categorized as unimportant, moderate, substantial, and considerable at values 0-40%, 30-60%, 50-90%, and 75-100%, respectively) were used (19). The publication bias was assessed visually using the funnel plots for the primary outcome only.

2.6. Sensitivity Analysis

The robustness of the meta-analysis findings of the primary outcome was

judged by the following types of sensitivity analyses. We repeated the meta-analysis first by using a fixed-effect model, then by dropping a trial with every iteration, and finally, by determining effect estimates in risk difference (RD).

The Stata Statistical Software Version 16 was used for the statistical analysis (StataCorp, College Station, Texas, USA).

3. Results

The database search produced 123 search results. After excluding duplicates, 83 papers' titles and abstracts were read. Nine papers required a full-text reading. Finally, we recruited four trials meeting the afore-depicted eligibility criteria in this review (Figure-1) (17,20–22).

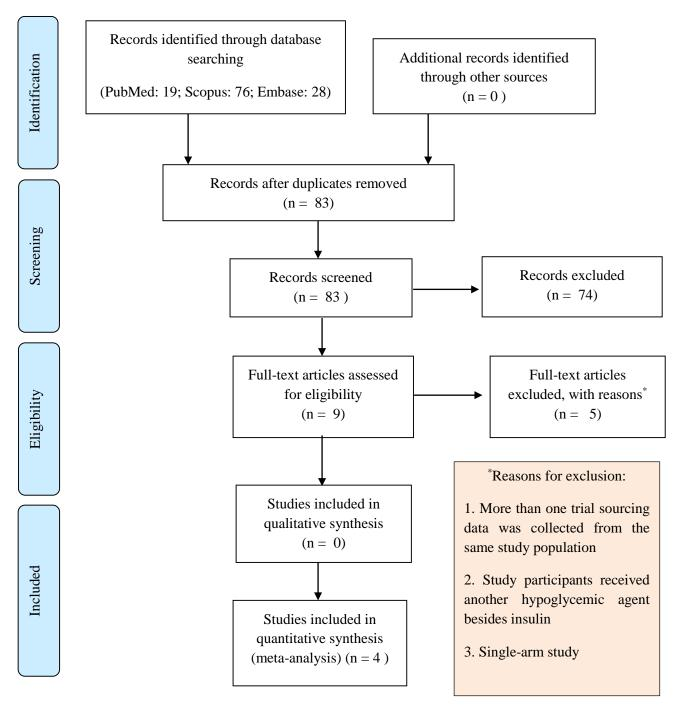


Figure 1. Prisma flow diagram (23).

These trials sourced about 1,760 participants (randomized into different treatment arms) from approximately 32 countries (17,20–22). The participants' average age was between 35 to 43 years

(17,20–22). These trials' duration ranged between 1-52 weeks (17,20–22). Salient characteristics of the trials are depicted in Table 1.

Study	Trial	Participants	Interventions	Outcomes		
			compared			
Dandona, 2018(24)	Randomized, parallel-arm, multicenter, double-blinded, placebo- controlled trial. Duration: 52 weeks Consent: obtained. Funding information: provided Trial ID: NCT02268214	Diagnosis: T1DM Randomized (n)=833 Sex(24): male=373/778, females= 405/778 Mean age(24): ~42.43 years (n=778) Sourced from(24): 17 nations	Three groups: 1. Dapagliflozin 5mg (n=277) 2. Dapagliflozin 10mg (n=296) 3. Placebo (n=260)	Overall adverse effects seen in: 1. Dapagliflozin 5mg: n=215 2. Dapagliflozin 10mg: n=236 3. Placebo: n=189		
Mathieu, 2018(17)	Randomized, parallel-arm, multi-centric, double blinded, placebo- controlled trial. Duration: 24 weeks Consent: obtained. Funding information: provided Trial ID: NCT02460978	Diagnosis: T1DM Randomized (n) = 815 Sex: male=358, females=455 Mean age: 42.7 years Sourced from 13 countries	Three groups: 1. Dapagliflozin 5mg (n=271) 2. Dapagliflozin 10mg (n=270) 3. Placebo (n=272)	Overall adverse effects seen in: 1. Dapagliflozin 5mg: n=197 2. Dapagliflozin 10mg: n=181 3. Placebo: n=172		
Henry, 2015(25)	Randomized, parallel- group, double-blinded, placebo-controlled trial. Duration: 2 weeks. Consent: obtained. Funding information: provided Trial ID: NCT01498185	Diagnosis: T1DM Randomized (n) = 70 Sex (n): male=40, females=30 Mean age: ~35.3 years years Sourced from United States	Four groups: Dapagliflozin 1 mg (n=13) Dapagliflozin 2.5 mg (n=15) Dapagliflozin 5 mg (n=14) Dapagliflozin 10 mg (n=15) Placebo (n=13)	Overall adverse effects seen in: 1. Dapagliflozin 5mg: n=7 2. Dapagliflozin 10mg: n=6 3. Placebo: n= 8		
Watada, 2019(20)	Randomized, parallel- group, single-blinded, single-centered, placebo- controlled trial. Duration: seven days (participants followed up until day 14). Consent: obtained. Funding information: provided Trial ID: NCT02582840	Diagnosis: T1DM Randomized (n) = 42 Sex (baseline): male= 18, females=34 Mean age: ~38.9 years years Sourced from Japan.	Three groups: Dapagliflozin 5 mg (n=14) Dapagliflozin 10 mg (n=14) Placebo (n=14)	Overall adverse effects seen in: 1. Dapagliflozin 5mg: n=2 2. Dapagliflozin 10mg: n=5 3. Placebo: n=1		

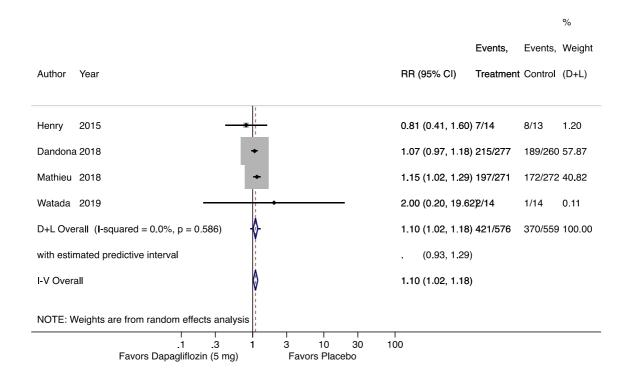
Overall the studies had an unclear risk of selection bias (17,20–22), detection bias (17,20–22), and performance bias (17,21,22). The trial by Watada et al. (2019) (20) suffered from a high risk of

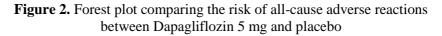
performance bias as the investigators were not blinded (Table-2). The bias risks of all trials were also low for attrition bias, reporting bias, and other biases (17,20–22).

Table 2. Risk of bias assessment (19)							
Study	Random sequence generation (selection bias)	Allocation concealment (selection bias)	Blinding of participants and personnel (performance bias) All outcomes	Blinding of outcome assessment (detection bias) All outcomes	Incomplete outcome data (attrition bias) All outcomes	Selective reporting (reporting bias)	Other bias
Dandona, 2018(24)	Low risk	Unclear Comme	Unclear ents: Precise method	Unclear ds unclear.	Low risk	Low risk	Low risk
Mathieu, 2018(17)	Low risk	Unclear	Unclear	Unclear	Low risk	Low risk	Low risk
Henry, 2015(25)	Low risk	Unclear Comme	Unclear ents: Precise method	Unclear ds unclear.	Low risk	Low risk	Low risk
Watada, 2019(20)		Unclear nts: precise sm not clear	High Comments: Investigator was not blind	Unclear Comments: not clear if hypoglycemia assessors were blinded	Low risk	Low risk	Low risk

Dapagliflozin 5 mg increased the risk of overall side effects compared to placebo (random-effect model: RR=1.10; 95% CI=1.02-1.18; p=0.014; $I^2=0\%$; p-value of $Chi^2=0.586$) (Figure 2). The predictive interval (95% CI=0.93-1.29) suggested that in a future trial dapagliflozin 5mg might have a decreased risk of all-cause side effects compared to the placebo. This risk of side effects did not vary between 10 mg dapagliflozin versus 5 mg dapagliflozin (random-effect model: RR= 0.98; 95%)

CI=0.89-1.08; p=0.705; $I^2=26.6$; p-value of $Chi^2=0.252$) and 10 mg dapagliflozin versus placebo (random-effect model: RR=1.07; 95% CI=0.96-1.20; p=0.205; $I^2=27.8$; p-value of $Chi^2=0.245$) (Figure 3-4). These findings remained identical on using fixed-effect model (Figure 2-4). The heterogeneity was unimportant for all meta-analytic comparisons, and the visual assessment of funnel plots (not shown) was not suggestive of any publication bias.





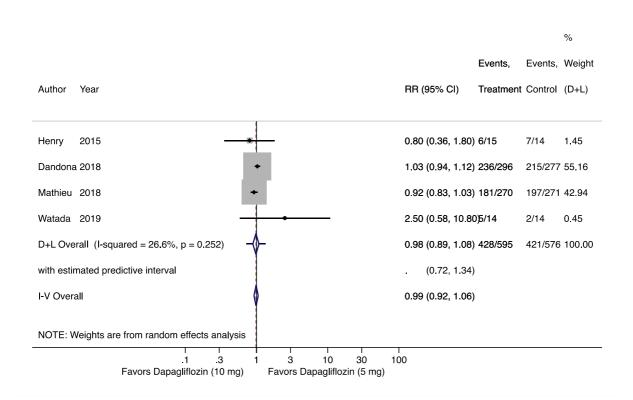


Figure 3. Forest plot comparing the risk of all-cause adverse reactions between Dapagliflozin 10 mg and Dapagliflozin 5 mg

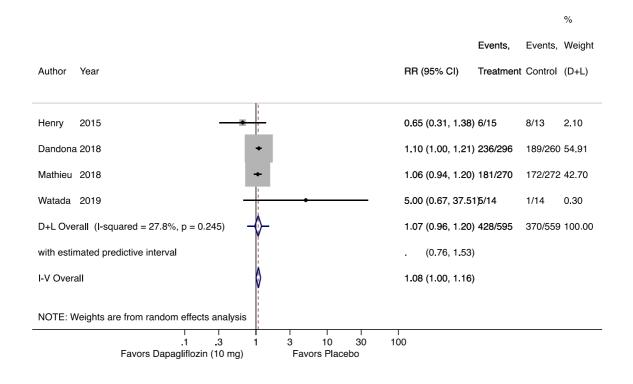


Figure 4. Forest plot comparing the risk of all-cause adverse reactions between Dapagliflozin 10 mg and placebo

Sensitivity analysis for the primary outcomes were closely similar to the preliminary analysis depicting the robustness of the findings (Table 3). On removal of one trial (17) from the metaanalysis, it was revealed that although the effect estimate suggested an increased risk of side effects with 5mg dapagliflozin, statistically it wasn't significantly different from the placebo (RR=1.06; 95%CI=0.97-1.17; p=0.215; $I^2=0\%$; p-value of *Chi*²=0.636). Between dapagliflozin 5mg RD (RD=0.07; and placebo the

95%CI=0.02, 0.12; *p*-value=0.011) for this outcome suggested that the number needed to treat was 14.

Regarding the secondary outcomes, dapagliflozin 10 mg decreased the risk of UTI compared to dapagliflozin 5 mg (random-effect model: RR=0.50; 95% CI=0.32-0.79; *p*-value=0.003; I^2 =0%; *p*value of *Chi*²=0.717). The remaining comparisons for these outcomes were statistically not significantly different (Table 4).

Sensitivity analysis (meta-analysis find by excluding one study at a time)							
Intervention	Study excluded	Risk ratio	<i>p</i> -value	Heterogeneity			
compared	from meta-	Random-effect	Fixed-effect		I^2 statistics	<i>p</i> -value of	
	analysis	model	model		(%)	Chi ²	
Dapagliflozi	Dandona	1.02 (0.58-1.79)	1.05 (0.93-1.19)	0.946	48.4%	0.144	
n 10 mg	2018(24)						
versus	Mathieu	1.04 (0.59-1.85)	1.09 (0.99-1.20)	0.884	50.2%	0.134	
placebo	2018(17)						
	Henry 2015(22)	1.09 (0.99-1.19)	1.09 (1.01-1.17)	0.075	16.5%	0.302	
	Watada	1.08 (1.00-1.16)	1.08 (1.00-1.16)	0.049	0.0%	0.381	
	2019(20)						
Dapagliflozi	Dandona	1.14 (1.02-1.28)	1.14 (1.02-1.28)	0.025^{*}	0.0%	0.545	
n 5 mg	2018(24)						
versus	Mathieu	1.06 (0.97-1.17)	1.06 (0.97-1.17)	0.215	0.0%	0.636	
placebo	2018(17)						
	Henry 2015(22)	1.10 (1.02-1.19)	1.10 (1.02-1.19)	0.011^{*}	0.0%	0.557	
	Watada	2.00 (1.02-1.18)	2.00 (1.02-1.18)	0.015^{*}	0.0%	0.434	
	2019(20)						
Dapagliflozi	Dandona	0.93 (0.83-1.03)	0.93 (0.83-1.03)	0.163	0.0%	0.387	
n 10 mg	2018(24)						
versus	Mathieu	1.03 (0.94-1.12)	1.03 (0.94-1.12)	0.531	0.0%	0.410	
dapagliflozin	2018(17)						
5 mg	Henry 2015(22)	0.98 (0.88-1.11)	0.99 (0.92-1.06)	0.785	47.7%	0.148	
	Watada	0.98 (0.90-1.07)	0.99 (0.92-1.05)	0.640	21.0%	0.282	
	2019(20)						
	Sensit	ivity analysis (meta-ar	alysis estimating risl	k differences	<i>,</i>		
Interventi	on compared	Ratio difference (95% CI)		<i>p</i> -value	Heterogeneity		
		Random-effect	Fixed-effect		I^2 statistics	<i>p</i> -value of	
		model 0.06 (-0.02, 0.14)	model		(%)	Chi ²	
	Dapagliflozin 10 mg versus		0.06 (0.01, 0.11)	0.160	39.9%	0.172	
placebo							
Dapagliflozin	5 mg versus	0.07 (0.02, 0.12)	0.07 (0.02, 0.12)	0.011^{*}	0%	0.653	
placebo							
Dapagliflozin	-	-0.01 (-0.08, 0.07)	-0.01 (-0.06,	0.858	32.7%	0.216	
dapagliflozin 5	5 mg		0.04)				

Table 3. Sensitivity analysis of the primary outcome	
--	--

**p*-value <0.05

Outcome	Intervention compared	Trial	RR (95% CI)		<i>p</i> -value	Heterogeneity	
		included in the meta- analysis	Random- effect model	Fixed-effect model		<i>I</i> ² statisti cs (%)	<i>p</i> - value of <i>Chi</i> ²
Study discontin	Dapagliflozin 10 mg versus placebo	Dandona, 2018(24); Mathieu, 2018(17)	1.18 (0.66- 2.10)	1.18 (0.66- 2.10)	0.579	0%	0.808
uation due to	Dapagliflozin 5 mg versus placebo	Dandona, 2018(24);	1.40 (0.80- 2.43)	1.40 (0.80- 2.43)	0.236	0%	0.792
side effects	Dapagliflozin 10 mg versus dapagliflozin 5 mg	Mathieu, 2018(17); Henry, 2015(25)	0.84 (0.50- 1.42)	0.84 (0.50- 1.42)	0.524	0%	0.586
	Dapagliflozin 10 mg versus placebo	Dandona, 2018(24)	0.71 (0.43- 1.17)	0.71 (0.43- 1.17)	0.176	0%	0.776
Urinary tract	Dapagliflozin 5 mg versus placebo	Mathieu, 2018(17) Henry, 2015(25)	1.42 (0.93- 2.15)	1.42 (0.93- 2.15)	0.102	0%	0.626
infection	Dapagliflozin 10 mg versus dapagliflozin 5 mg	Dandona, 2018(24) Mathieu, 2018(17)	0.50 (0.32- 0.79)	0.50 (0.32- 0.79)	0.003*	0%	0.717
	Dapagliflozin 10 mg versus placebo	Dandona, 2018(24);	3.02 (0.53- 17.38)	2.24 (0.83- 6.05)	0.215	39.6%	0.198
Diabetic ketoacido	Dapagliflozin 5 mg versus placebo	Mathieu, 2018(17)	3.50 (0.63 - 19.62)	2.61 (0.98- 6.95)	0.153	38.9%	0.201
sis	Dapagliflozin 10 mg versus dapagliflozin 5 mg		0.85 (0.44- 1.66)	0.85 (0.44- 1.66)	0.642	0%	0.987
	Dapagliflozin 10 mg versus placebo	Dandona, 2018(24);	1.10 (0.32- 3.80)	1.10 (0.32- 3.80)	0.877	0%	0.659
Hypoglyc	Dapagliflozin 10 mg versus dapagliflozin 5 mg	Mathieu, 2018(17); Henry,	0.78 (0.14- 4.29)	0.89 (0.26- 3.00)	0.774	35.6%	0.212
emia	Dapagliflozin 5 mg versus placebo	2015(25) Dandona, 2018(24); Mathieu, 2018(17)	1.85 (0.37- 9.29)	1.71 (0.48- 6.11)	0.454	34.1%	0.218

Table 4. Meta-analysis of secondary outcomes

*p-value <0.05

4. Discussion

In summary, four trials based on nearly 1760 participants with an average age between 35 to 43 years were reviewed (17,20–22). Overall, these trials'(17,20–22) risk of bias was low or unclear. Only in one trial, the risk of bias was high (20). The risk of cause-irrespective adverse events was also higher in participants treated with dapagliflozin 5mg than the placebo group, and the number needed to treat was 14. Besides, the risk of UTI was less with 10 mg dapagliflozin compared to its 5 mg dosage.

The compared evidence regarding adverse effects between dapagliflozin 5 mg versus placebo was graded using the GRADE approach (26). The evidence was downgraded by one level (due to the high risk of bias in one of the trials)(20) to moderate-quality evidence. For UTI, since only two trials were available for metaanalysis, we did not evaluate its evidence quality.

Here, we compared our findings with that of another systematic review and metaanalysis which had a comparison between SGLT2 inhibitors irrespective of their dosages with placebo in insulin-treated T1DM patients (7). That review did not find any statistically significant difference in the risk of the following outcomes- study discontinuation due to side effects, UTI, and hypoglycemia; however, the risk of hypoglycemia was higher with SGLT2 inhibitor recipients (7). In this paper, the findings were equivalent when each of the two dosages of dapagliflozin was juxtaposed to placebo each, except for hypoglycemia.

Next, we stated the strengths of this review. Best known to us, this was one of the preliminary papers to study the safety profile of dapagliflozin dose wise, by systematic review and meta-analysis in insulin-treated T1DM patients. Besides, this review is likely to be more comprehensive as its database search was not restricted to any date or language. as this review included Moreover, randomized controlled trials only, the highest level of epidemiologic evidence, the generated evidence was likely to be rigorous. Finally, taking together, the lack of heterogeneity (upon meta-analysis) and geographic diversity among the the participants of the reviewed trials (based on more than 30 nations) (17, 20-22),suggested that the findings of the present paper were likely to be externally valid.

Regarding the implication of this review, it will perhaps help physicians treating T1DM patients to understand the safety profile of dapagliflozin better.

Nonetheless, this study suffered from certain weaknesses. At the review level, its scope of exploring diverse epidemiological study designs was limited, as the review did not incorporated studies other than randomized controlled trials, like crossover studies, single-arm interventional studies, and good-quality observational studies. Then, the study level limitation was the high and unclear risk of bias components in the trials, as discussed above. Finally, the number of trials available for comparing the interventions were relatively few.

Despite these weaknesses, this was perhaps the best evidence available in this milieu contemporarily, and it was likely to be rigorous despite the paucity of trials as it was based on a relatively large trial population ensuring better retainment of the statistical power.

To conclude, in insulin-treated adult T1DM patients, treatment with daily 5mg dapagliflozin was found to increases the risk of all-cause adverse effects, and

treatment with its 10 mg dose decreased the risk of UTI compared to its 5mg dose.

Acknowledgements

This work was done by the authors independently and not associated with their affiliated institutions. SS^1 was affiliated to this institution at the time of submission of this paper to this journal. Presently SS^1 has no affiliation.

Conflicts of Interest None

None

Funding

No funding was received for this paper.

Authors' contribution

 SS^1 conceptualized and designed this study, performed database search, study selection, data abstraction, risk of bias assessment, analysis, and first and final draft of this manuscript. SS^2 contributed to the study selection, data abstraction, risk of bias assessment, and hard editing of the first draft.

References

- 1. Lucier J, Weinstock RS. Diabetes Mellitus Type 1. In: StatPearls Treasure Island (FL): StatPearls Publishing. 2020. PMID: 29939535
- Fattah H, Vallon V. The Potential Role of SGLT2 Inhibitors in the Treatment of Type 1 Diabetes Mellitus. Drugs. 2018 May;78(7):717–26. DOI: 10.1007/s40265-018-0901-y; PMID: 29663292.
- Dellepiane S, Ben Nasr M, Assi E, Usuelli V, Letizia T, D'Addio F, et al. Sodium glucose cotransporters inhibitors in type 1 diabetes. Pharmacological research. 2018;133:1–8. PMID: 29689314DOI: 10.1016/j.phrs.2018.04.018;
- 4. McCrimmon RJ, Henry RR. SGLT inhibitor adjunct therapy in type 1 diabetes. Diabetologia. 2018 Oct 22;61(10):2126–33. DOI: 10.1007/s00125-018-4671-6; PMID: 30132030
- 5. Rieg T, Vallon V. Development of SGLT1 and SGLT2 inhibitors. Diabetologia.

2018;61(10):2079-86.

DOI: 10.1007/s00125-018-4671-6; PMID: 30132033

- Saha S. An Appraisal of a Systematic Review and Meta-Analysis of Randomized Clinical Trials on the Efficacy and Safety of Sodium-Glucose Cotransporter-2 Inhibitors as an Adjunct to Insulin Therapy in Type 1 Diabetes Patients. International Journal of Diabetes and Metabolism. 2019 Aug 22;1– 1. DOI: 10.1159/000502743
- Saha S, Saha S. A Systematic Review and Meta-Analysis of Randomised Controlled Trials, Contrasting the Safety Profile between Sodium-Glucose Cotransporter-2 Inhibitors and Placebo in Type 1 Diabetes Mellitus Patients. International Journal of Diabetes and Metabolism. 2020 Feb 24;1– 12. DOI: 10.1159/000506366
- Boeder S, Edelman S V. Sodium- glucose co- transporter inhibitors as adjunctive treatment to insulin in type 1 diabetes: A review of randomized controlled trials. Diabetes, Obesity and Metabolism. 2019 13;21(S2):62–77. PMID: 31081593 PMCID: PMC6899736
- Davidson JA. SGLT2 inhibitors in patients with type 2 diabetes and renal disease: overview of current evidence. Postgraduate Medicine. 2019 May 19;131(4):251–60. DOI: 10.1080/00325481.2019.1601404; PMID: 30929540
- 10.List JF, Woo V, Morales E, Tang W, Fiedorek FT. Sodium-Glucose Cotransport Inhibition With Dapagliflozin in Type 2 Diabetes. Diabetes Care . 2009 Apr 1;32(4):650–7. DOI: 10.2337/dc08-1863; PMID: 19114612; PMCID: PMC2660449
- 11.Meng W, Ellsworth BA, Nirschl AA, McCann PJ, Patel M, Girotra RN, et al. Discovery of dapagliflozin: a potent, selective renal sodium-dependent glucose cotransporter 2 (SGLT2) inhibitor for the treatment of type 2 diabetes. Journal of medicinal chemistry. 2008 Mar 13;51(5):1145–9. PMID: 18260618
- 12. Mathieu C, Dandona P, Phillip M, Oron T, Lind M, Hansen L, et al. Glucose Variables in Type 1 Diabetes Studies With Dapagliflozin: Pooled Analysis of Continuous Glucose Monitoring Data From DEPICT-1 and -2. Diabetes Care. 2019 Jun;42(6):1081–7. PMID: 30967434
- 13.Editor. FDA rejects dapagliflozin as treatment add-on for type 1 diabetes -

Diabetes. [cited 2020 Jun 23]. diabetes.co. uk/news/2019/jul/fda-rejects-dapagliflozinas-treatment-add-on-for-type-1-diabetes-98751641.html

- 14.Saha S, Saha S. The comparison of efficacy and safety between different doses of empagliflozin in insulin-treated type 1 diabetes mellitus patients: a systematic review and meta-analysis protocol. Journal of diabetes and metabolic disorders. 2020 May 21; DOI: 10.1007/s40200-020-00544x; PMID: 32550206.
- 15.Saha S, Saha S. A systematic review and meta-analysis of randomized controlled trials, juxtaposing the control of glycemia and blood pressure between large dose empagliflozin and placebo among type 1 diabetes patients. International journal of health sciences. 2020 Feb 29;14(2):40–52. PMID: 32206059; PMCID: PMC7069660
- 16.Dandona P, Mathieu C, Phillip M, Hansen L, Griffen SC, Tschöpe D, et al. Efficacy and safety of dapagliflozin in patients with inadequately controlled type 1 diabetes (DEPICT-1): 24 week results from a multicentre, double-blind, phase 3, randomised controlled trial. The lancet. Diabetes & endocrinology. 2017;5(11):864–76. DOI: 10.1016/S2213-8587(17)30308-X; PMID: 28919061
- 17.Mathieu C, Dandona P, Gillard P, Senior P, Hasslacher C, Araki E, et al. Efficacy and Safety of Dapagliflozin in Patients With Inadequately Controlled Type 1 Diabetes (the DEPICT-2 Study): 24-Week Results From a Randomized Controlled Trial. Diabetes Care . 2018 Sep;41(9):1938–46. DOI: 10.2337/dc18-0623
- 18.Liberati A, Altman DG, Tetzlaff J, Mulrow C, Gøtzsche PC, Ioannidis JPA, et al. The PRISMA statement for reporting systematic reviews and meta-analyses of studies that evaluate health care interventions: explanation and elaboration. Journal of Clinical Epidemiology. 2009 Oct;62(10):e1–34.

DOI: 10.1016/j.jclinepi.2009.06.006; PMID: 19622552

- 19.Higgins JPT GS (editors). Cochrane Handbook for Systematic Reviews of Interventions Version 5.1.0 [updated March 2011]. . The Cochrane Collaboration. 2011. www.cochrane-handbook.org
- 20.Watada H, Shiramoto M, Ueda S, Tang W, Asano M, Thorén F, et al. Pharmacokinetics

and pharmacodynamics of dapagliflozin in combination with insulin in Japanese patients with type 1 diabetes. Diabetes, Obesity and Metabolism. 2019 Apr;21(4):876–82. DOI: 10.1111/dom.13593; PMID: 30499157; PMCID: PMC6590304

- 21.Dandona P, Mathieu C, Phillip M, Hansen L, Tschöpe D, Thorén F, et al. Efficacy and Safety of Dapagliflozin in Patients With Inadequately Controlled Type 1 Diabetes: The DEPICT-1 52-Week Study. Diabetes Care. 2018;41(12):2552–9. Doi: 10.2337/dc18-1087; PMID: 30352894
- 22.Henry RR, Rosenstock J, Edelman S, Mudaliar S, Chalamandaris A-G. Kasichavanula S, et al. Exploring the SGLT2 potential of the inhibitor dapagliflozin in type 1 diabetes: a double-blind, randomized, placebocontrolled pilot study. Diabetes Care . 2015 Mar;38(3):412–9. DOI: 10.2337/dc13-2955; PMID: 25271207
- 23. Moher D, Liberati A, Tetzlaff J, Altman DG, Group P, others. Preferred reporting items for systematic reviews and meta-analyses: the PRISMA statement. PLoS med. 2009;6(7):e1000097.
 POI: 10.1271/journal.emod1000007.

DOI: 10.1371/journal.pmed1000097

- 24. Dandona P, Mathieu C, Phillip M, Hansen L, Griffen SC, Tschöpe D, et al. Efficacy and safety of dapagliflozin in patients with inadequately controlled type 1 diabetes (DEPICT-1): 24 week results from a multicentre. double-blind, phase 3. randomised controlled trial. The lancet. Diabetes & endocrinology. 2017 Nov;5(11):864-76. DOI: 10.1016/S2213-8587(17)30308-X; PMID: 28919061
- 25.Henry RR, Rosenstock J, Edelman S, Mudaliar S, Chalamandaris A-G. Kasichayanula S, et al. Exploring the Potential of the SGLT2 Inhibitor Dapagliflozin in Type 1 Diabetes: A Randomized, Double-Blind, Placebo-Controlled Pilot Study. Diabetes Care. 2015 Mar;38(3):412-9. DOI: 10.2337/dc13-2955
- 26.Atkins D, Best D, Briss PA, Eccles M, Falck-Ytter Y, Flottorp S, et al. Grading quality of evidence and strength of recommendations. BMJ. 2004 Jun 19;328(7454):1490. DOI: 10.1136/bmj